

## B132 Series 4, 6, and 8 Foot Square Frame Contour Bench with Construction Heart Redwood Planks

SPECIFICATION
BULLETIN
#SPC-BC-208

REV. 08-17



**Model B132/CW-8CO** Square Frame Bench, 8 ft. long with brown powder coated frames and construction heart redwood planks

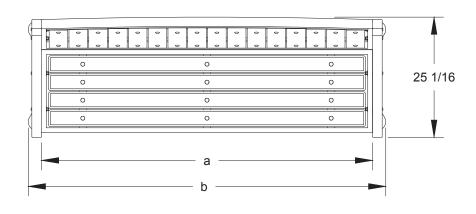
- Permanent surface mount installation
- 11 and 14 ga. square and rectangular steel tube frame construction
- Construction Heart Redwood planks installed in frames at factory
- Simple bolt together assembly of four pieces
- Powder coat finish on frames

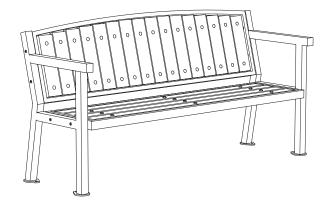
## **SPECIFICATIONS:**

- •B132 Series bench frames are a bolt together assembly of welded components. Seat and back frames are 14 ga. wall x 1" x 2" rectangular steel tube. End frames are fabricated from 11 ga. wall x 2" x 2" square tube and include armrests in the design. 1-1/2" x 1/2" x 1/8" steel channels are welded into the back and seat frames to secure the planks. A welded steel foot on each leg provides a 9/16" diameter hole for permanently anchoring bench to hard surfaces (anchors not included). Exposed ends of tubing are permanently sealed with welded-on steel end caps.
- Model B132-4 is a nominal 4 ft. long.
- Model B132-6 is a nominal 6 ft. long.
- Model B132-8 is a nominal 8 ft. long.
- Nominal seat height is 17".
- **Standard:** All steel frame components have a black powder coat finish (indicated by "/CB" in model no., e.g. B132/**CB**-4CO).
- **Standard:** Back frame has 1" x 4" (nom.) and seat frame has 2" x 4" (nom.) construction heart redwood planks (indicated by "CO" in model no., e.g. B132/CB-4**CO**) set flush with the face of the frame to provide an even surface. Planks run length-wise in the seat frame and vertically in the back frame with a slight gap between them. Back and seat frames ship with planks factory installed, using galvanized fasteners.
- All stainless steel fasteners are provided for steel component assembly.
- **Optional:** Color choices of powder coat finish on steel frame components. See Specification Bulletin #SPC-CO-001.
- **Optional:** Model ANC3-4 Anchor Kit for permanent hard surface installation.

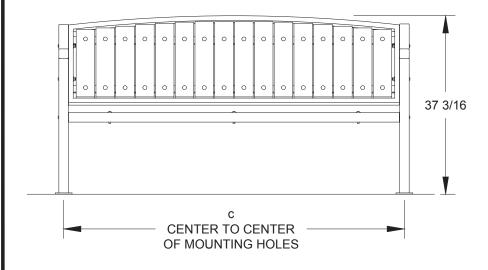
## **AVAILABLE OPTIONS**

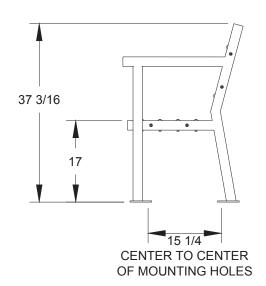
4', 6', or 8' lengths Choice of colors of powder coat finish on steel frame components





|        | DIMENSION |        |        |
|--------|-----------|--------|--------|
| MODEL  | а         | b      | С      |
| B132-4 | 44 1/4    | 49 3/4 | 46 1/4 |
| B132-6 | 69        | 74 1/2 | 71     |
| B132-8 | 93 3/4    | 99 1/4 | 95 3/4 |





## ALL DIMENSIONS IN INCHES

RJThomas Mfg. Co., Inc. P.O. Box 946 • Cherokee, IA 51012-0946 DRAWN BY

TITLE MODEL B132 4, 6, AND 8 FOOT SURFACE MOUNT SQUARE FRAME CONTOUR BENCH WITH LUMBER PLANKS

DATE 8-11-17

DWG. NO. AI-2022