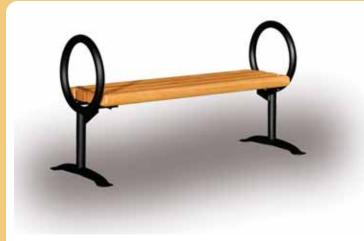


## Silver Sioux Series, Model B40 Surface Mount 4 and 6 Ft. Bench with Lumber Timbers

SPECIFICATION
BULLETIN
#SPC-BC-025

REV. 06-21



Model B40/CB-4CO34 4 Ft. Surface Mount Bench with Black Powder Coat Frames and Construction Heart Redood 3" x 4" Timbers.

- Comfortable seat design may be accessed from either side
- Stylish armrest loops integrated into end frames
- Sturdy, formed and welded steel frame construction
- · Powder Coat frame finish
- Precision drilled Hardwood 3" x 4" Timbers
- Quality construction throughout

## **SPECIFICATIONS:**

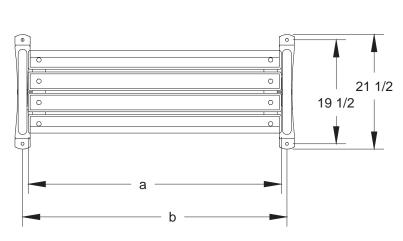
- **Model B40 Series** end frames are one-piece welded construction with frame leg and foot to meet 1-1/2" nominal steel pipe size specifications (1-7/8" O.D.). Frame foot is die-formed with flattened and rounded ends, with a 9/16" dia. anchor hole in each end. Seat brackets are constructed of 3/8" x 2-1/2" A-36 flat steel bar with holes to mount four 3" x 4" timbers. The end frames include a welded-on circular armrest formed from 1.66" O.D. steel tubing.
- Model B40-4 is a nom. 4 ft. in length.
- Model B40-6 is a nom. 6 ft. in length.
- Bench is desgined to be permanently surface mounted using 9/16" dia. holes provided in each frame foot for use with concrete anchors (anchors not included).
- **Standard:** Frames are finished in Black powder coat (indicated by "/CB" in model no., e.g. B40/**CB**-4CO34).
- **Standard:** Lumber is Construction Heart Redwood 3" x 4" nominal sized timbers (indicated by "CO" in model no., e.g. B40/CB-4**CO**34). All timbers are precision drilled for assembly and have all exposed edges removed to a 3/8" radius with a bullnose profile timber used on outside positions.
- All fasteners are provided for assembly.
- **Optional:** Color choices of powder coated steel frame components. For optional colors choices see Specification Bulletin #SPC-CO-001.

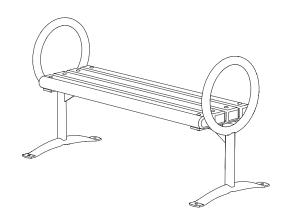
## **AVAILABLE OPTIONS**

4' or 6' models

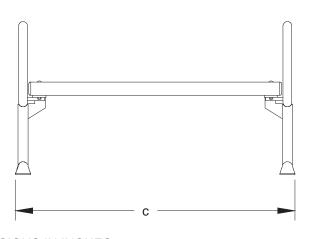
Choice of colors of Powder Coat Finish on steel frame components

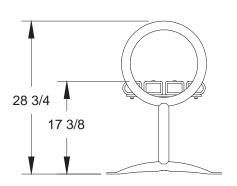
Custom Lettering and Plaques available (call for details)





MODEL NUMBER	DIMENSION		
	а	b	С
B40-4	47 1/2	49 5/8	52 1/2
B40-6	71 1/2	73 5/8	76 1/2





ALL DIMENSIONS IN INCHES

ALL DIMENSIONS IN INCHES

RJThomas Mfg. Co., Inc. P.O. Box 946 • Cherokee, IA 51012-0946 DRAWN BY

 $^{\mbox{\scriptsize TITLE}}$  SILVER SIOUX SERIES MODEL B40 4 AND 6 FOOT FLAT SURFACE MOUNT BENCH WITH 3" x 4" LUMBER TIMBERS

DATE 06-04-21

DWG. NO. AI-1511