

Silver Sioux Series, Model B41 Embedded Mount 4 and 6 Ft. Bench with Lumber Timbers

SPECIFICATION
BULLETIN
#SPC-BC-031

REV. 06-21



Model B41/CN-4CO34 4 Ft. Embedded Mount Bench with Green Powder Coat Frames and Construction Heart Redwood 3" x 4" Timbers.

- Comfortable seat design may be accessed from either side
- Stylish armrest loops integrated into end frames
- Sturdy, formed and welded steel frame construction
- Powder Coat frame finish
- Precision drilled Hardwood 3" x 4" Timbers
- Quality construction throughout

SPECIFICATIONS:

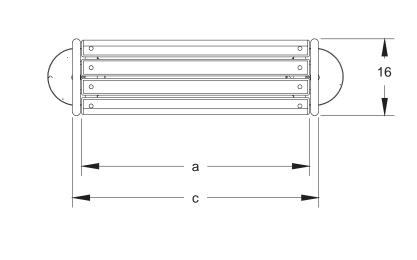
- Model B41 Series end frames are one-piece welded construction with frame leg to meet 1-1/2" nominal steel pipe size specifications (1-7/8" O.D.). Seat brackets are constructed of 3/8" x 2-1/2" A-36 flat steel bar with holes to mount four 3" x 4" timbers. The end frames include a welded-on circular armrest formed from 1.66" O.D. steel tubing.
- Model B41-4 is a nom. 4 ft. in length.
- Model B41-6 is a nom. 6 ft. in length.
- Bench is designed to be permanently anchored by embedding bench legs in concrete footings.
- **Standard:** Frames are finished in Black powder coat (indicated by "/CB" in model no., e.g. B41/**CB**-3CO34).
- **Standard:** Lumber is Construction Heart Redwood 3" x 4" nominal sized timbers (indicated by "CO" in model no., e.g. B41/CB-3**CO**34). All timbers are precision drilled for assembly and have all exposed edges removed to a 3/8" radius with a bullnose profile timber used on outside positions.
- All fasteners are provided for assembly.
- **Optional:** Color choices of powder coated steel frame components. For optional colors choices see Specification Bulletin #SPC-CO-001.

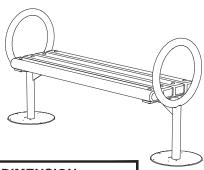
AVAILABLE OPTIONS

4' or 6' models

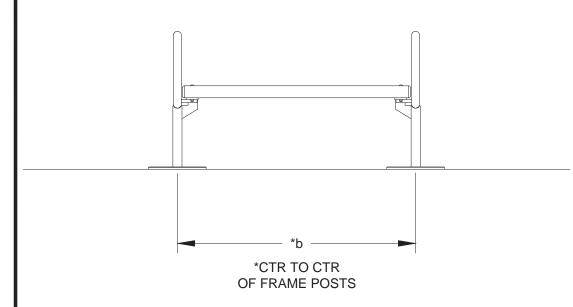
Choice of colors of Powder Coat Finish on steel frame components

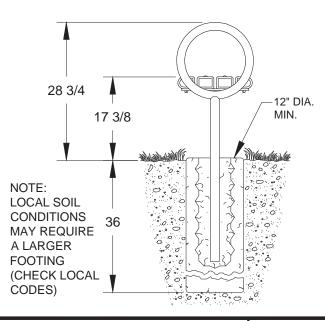
Custom Lettering and Plaques available (call for details)





MODEL NUMBER	DIMENSION		
	а	b	С
B41-4	47 1/2	49 5/8	51 1/2
B41-6	71 1/2	73 5/8	75 1/2





ALL DIMENSIONS IN INCHES

RJThomas Mfg. Co., Inc.

P.O. Box 946 • Cherokee, IA 51012-0946

DRAWN BY

WWM

TITLE SILVER SIOUX SERIES MODEL B41 4 AND 6 FOOT FLAT EMBEDDED MOUNT BENCHES WITH 3" x 4" LUMBER TIMBERS

ALL DIMENSIONS IN INCHES

DATE 06-04-21

DWG. NO. AI-1578